
CONTROLLED

# RHINO-RACK

# Rhino-Rack Batwing Front Edge Zippered Insert (31124)

1. ☐ Check Part No./Kit is correct	3.☐ Fit roof rack accessory
2. Read through instruction before installing	4. ☐ Check and recheck all fasteners are secure

### Layout



## Important Information

#### Recommendations

It is essential that all bolt connections be checked after driving a short distance when you first install your Rhino-Rack Batwing Awning. Bolt connections should be checked again at regular intervals (probably once a week is enough, depending on road conditions, usage, loads and distances travelled). You should also check the roof bars each time they are refitted.

Use only non-stretch fastening ropes or straps.

Please remove Batwing Awning and crossbars when putting vehicle through an automatic car wash.

## **Load Ratings**

With the addition of the Batwing Awning, the load capacity of your crossbars will have to be adjusted accordingly. The Batwing Awning and 2 crossbars weigh approximately 19kg. When roof racks are to be used in off-road conditions, please build a safety factor of 1.5 into this load limit. Although the roof racks are tested and approved to AS1235-2000, Australian road conditions can be much more rigorous.

#### Note for Dealers and Fitters:

It is your responsibility to ensure these fitting instructions are given to the end user or client

Rhino-Rack, 22 Hanson PI, Eastern Creek

NSW 2766, Australia (02) 8846 1900 rhinorack.com.au Document No: R469
Prepared By: K.Everett
Authorised By: N.Clarke

These instructions remain the property of Rhino-Rack Australia Pty. Ltd. and may not be used or changed for any other purpose than intended.

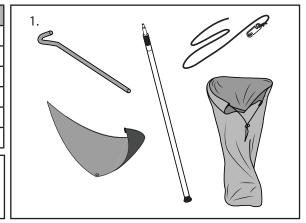
Page 1 of 3

Issue No: 02 Issue Date: 23/03/2018

# Rhino-Rack Batwing Front Edge Zippered Insert (31124)

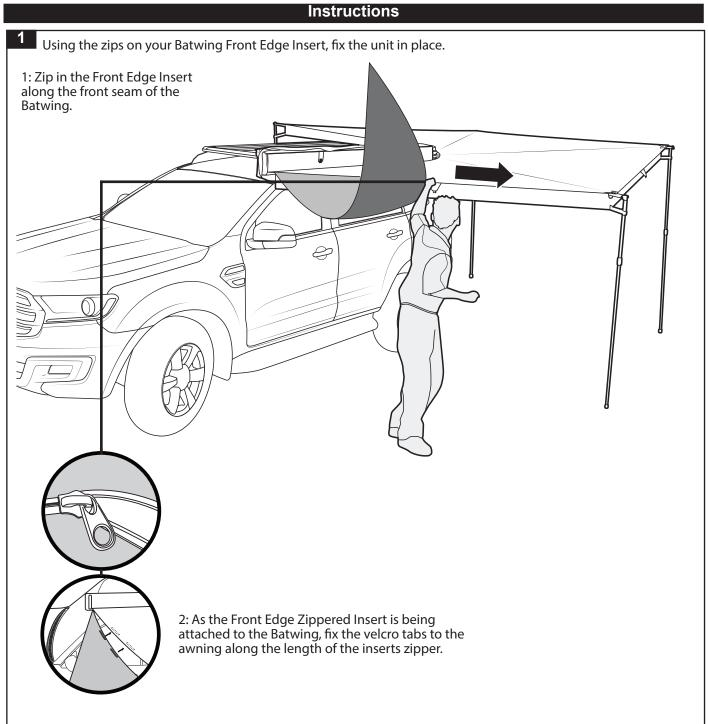
# Parts List

Item	Component Name	Qty	Part
1	Front Edge Batwing Zippered Insert	1	-
2	Metal Peg	1	C909
3	Telescopic Support Pole	1	31106
4	Guy Rope	1	C910
5	Bag	1	-
6	Fitting Instruction	1	R469



## **Tools Required:**

Mallet



# Rhino-Rack Batwing Front Edge Zippered Insert (31124)

